WISENET

1080p Wireless IR Camera User Manual

SNC-79441BW

CAUTION: Changes or modifications not expressly approved by the party responsible for compliance could void the user's authority to operate the equipment.

NOTE: This equipment has been tested and found to comply with the limits for a Class A digital device, pursuant to part 15 of the FCC Rules. These limits are designed to provide reasonable protection against harmful interference when the equipment is operated in a commercial environment. This equipment generates, uses and can radiate radio frequency energy and, if not installed and used in accordance with the instruction manual, may cause harmful interference to radio communications. Operation of this equipment in a residential area is likely to cause harmful interference in which case the user will be required to correct the interference at their own expense.



1080p Wireless IR Camera

User Manual

©2018 Hanwha Techwin Co., Ltd. All rights reserved.

Trademark

Copyright

Each of trademarks herein is registered. The name of this product and other trademarks mentioned in this manual are the registered trademark of their respective company.

Restriction

Copyright of this document is reserved. Under no circumstances, this document shall be reproduced, distributed or changed, partially or wholly, without formal authorization.

Disclaimer

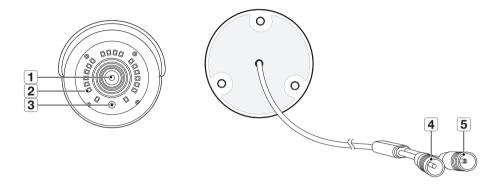
Hanwha Techwin makes the best to verify the integrity and correctness of the contents in this document, but no formal guarantee shall be provided. Use of this document and the subsequent results shall be entirely on the user's own responsibility. **Hanwha Techwin** reserves the right to change the contents of this document without prior notice.

 $\ \ \, \diamondsuit$ Design and specifications are subject to change without prior notice.

PART NAMES AND FUNCTIONS

Equipped with the IR LED lights and the illumination sensor, the camera enables you to monitor at all times, day and night. The camera is suitable for both indoor and ourtdoor use.

Do not fully expose the camera to rain. The camera must be installed under a shelter to avoid exposure to excessive rain or moisture.



Name	Description
1 Lens	4mm focal length enables you to monitor at a wider field of view
2 IR LED	Infrared LED lights are controlled by the illumination sensor.
3 Illumination Sensor	Detects incoming light to control the IR LED.
4 Pairing Button	Click to do pairing manually.
5 Power Cable	Use to power the camera.

PRECAUTIONS

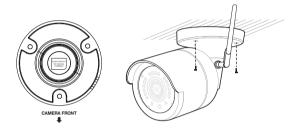
Ensure you read out the following instructions before installing the camera:

- Select an area (ceiling or wall) that can withstand 5 times the camera weight
- Stuck-in or peeled-off cables can cause damage to the product or a fire.
- For safety purposes, keep anyone else away from the installation site. And put aside personal belongings from the site, just in case.

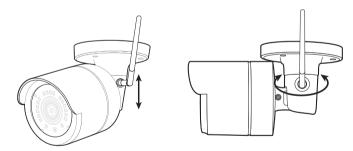
INSTALLING THE CAMERA

The camera can be installed on the wall, ceiling, shelf or a desired position using the provided mounting bracket.

- 1. Choose an installation site that can sufficiently support the weight of the camera to be installed.
- 2. Adhere the installation template onto the ceiling and use it as installation locating tool. "Please refer to Page16 (Quick Guide)"



- 3. Attach the camera mount to the wall using the supplied screws.
- 4. Adjust the direction of the camera to the desired direction, and tighten the bracket.
- 5. Adjust camera angle as needed.



6. Connect the camera cable to the camera.

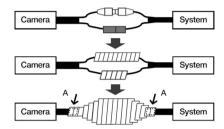
Take caution when installing the camera outdoors because the cable connectors may be wet with moisture or pile up with impurities.

Although the camera is IP66 rated, direct exposure to water or moisture may cause problem such as condensation.

PROTECTION OF CABLE FROM WATER

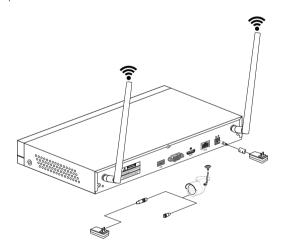
If this product is mounted outdoor, water leakage may occur at gap between cables. As shown below, butyl rubber (available on the market) shall be used to protect from water.

- 1. Connect power supply and BNC power source.
- 2. Cover black sheath of the cable (Zone A), and ensure half of butyl rubber can cover the cable joint.
- Poor water protection at the cable sheath may cause water leakage. Make sure to wrap tightly.
- The water-proof butyl rubber is made of rubber that expands to twice the original length.
- If you do not use cable joint, it must be covered with water-proof tape.



CONNECTING THE NVR

Use a 12V 0.5A power adpator to power each wireless camera. There is no need to connect cameras to NVR as it is wireless AlO.



SPECIFICATIONS

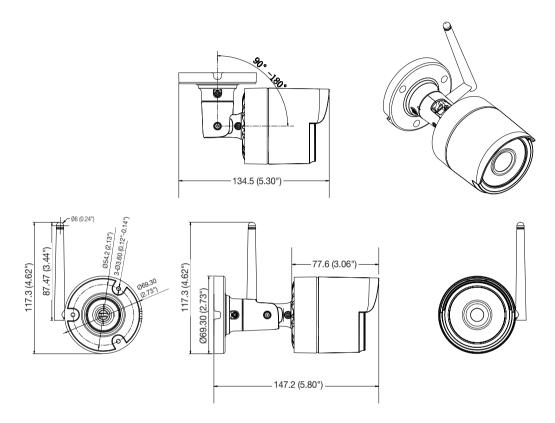
CAMERA MODEL: SNC-79441BW

Item	Details	
Video		
Imaging Device	2M CMOS (1/2.7")	
Effective Pixels	1,920(H)x1,080(v)	
Scanning System	Progressive	
Synchronization	Internal	
Horizontal Resolution	1080P	
Min. Illumination	0 Lux (IR LED ON)	
Camera Output	Wireless transmission	
Lens		
Focal Length	4mm	
Max. Aperture Ratio	F2.0	
Angular Field of View	105°	
Operational		
Shutter Mode	Auto	
Gain Control	Auto	
White Balance	Auto	
Wide Dynamic Range	D-WDR	
Contrast Enhancement	Auto	
Digital Noise Reduction	3DNR	
Day & Night	TRUE D/N, Auto	
IR Distance	82ft (Total darkness) / 130ft (Ambient lighting)	
Environmental		
Operating Temperature / Humidity	-30°C ~ +50°C (+14°F ~ +122°F) / Less than 90% RH % Startup : -10°C ~ +50°C	
Ingress Protection	IP66	

Item	Details		
Electrical			
Input Voltage	DC 12V 500mA		
Power Consumption	5.4W(IR LEDS 0N)		
Mechanical / Package information			
Color / Material	White / Metal		
Dimension (Ø x D)	Ø69.3 x D147.2mm (2.73" x 5.79")		
Weight	0.34kg		

CAMERA

Unit: mm (inch)





Hanwha Techwin cares for the environment at all product manufacturing stages, and is taking measures to provide customers with more environmentally friendly products.

The Eco mark represents Hanwha Techwin's devotion to creating environmentally friendly products, and indicates that the product satisfies the EU RoHS Directive.



Correct Disposal of This Product (Waste Electrical & Electronic Equipment)

(Applicable in the European Union and other European countries with separate collection systems)

This marking on the product, accessories or literature indicates that the product and its electronic accessories (e.g. charger, headset, USB cable) should not be disposed of with other household waste at the end of their working life. To prevent possible harm to the environment or human health from uncontrolled waste disposal, please separate these items from other types of waste and recycle them responsibly to promote the sustainable reuse of material resources.

Household users should contact either the retailer where they purchased this product, or their local government office, for details of where and how they can take these items for environmentally safe recycling. Business users should contact their supplier and check the terms and conditions of the purchase contract. This product and its electronic accessories should not be mixed with other commercial wastes for disposal.



Correct disposal of batteries in this product

(Applicable in the European Union and other European countries with separate battery return systems.)

This marking on the battery, manual or packaging indicates that the batteries in this product should not be disposed of with other household waste at the end of their working life. Where marked, the chemical symbols Hg, Cd or Pb indicate that the battery contains mercury, cadmium or lead above the reference levels in EC Directive 2006/66. If batteries are not properly disposed of, these substances can cause harm to human health or the environment.

To protect natural resources and to promote material reuse, please separate batteries from other types of waste and recycle them through your local, free battery return system.

Head Office

6, Pangyo-ro 319 beon-gil, Bundang-gu, Seongnam-si, Gyeonggi-do, 463-400 Rep. of KOREA
Tel: +82.1588.5772 Fax: +82.31.8018.3740
www.wisenetlife.com

Hanwha Techwin America

500 Frank W. Burr Blvd. Suite 43 Teaneck, NJ 07666 Tel +1.844 WISENET (844.947.3638) www.wisenetlife.com

Hanwha Techwin Europe

Heriot House, Heriot Road, Chertsey, Surrey, KT16 9DT, United Kingdom Tel#1 00800.8010.8022 Tel#2 +31.(0)13.5792.790 www.wisenetlife.com

